

Managing References and Creating Bibliographies RefWorks Part 1

Elaine Shallcross, Susan McCourt and Janet MacKay 2011/12



Aims and Objectives



Aims

- Create a RefWorks account
- Bring references into RefWorks
- Know about basic record management
- Create a simple bibliography
- Allow time for practice

Objectives

Familiarity with the basic functions of RefWorks





What is RefWorks?



- Web-based access from any computer with Internet access
- 2 functions:
 - Electronic store or filing cabinet
 - Formats bibliographies
- Your own database of references
- No limit to number of references in your account



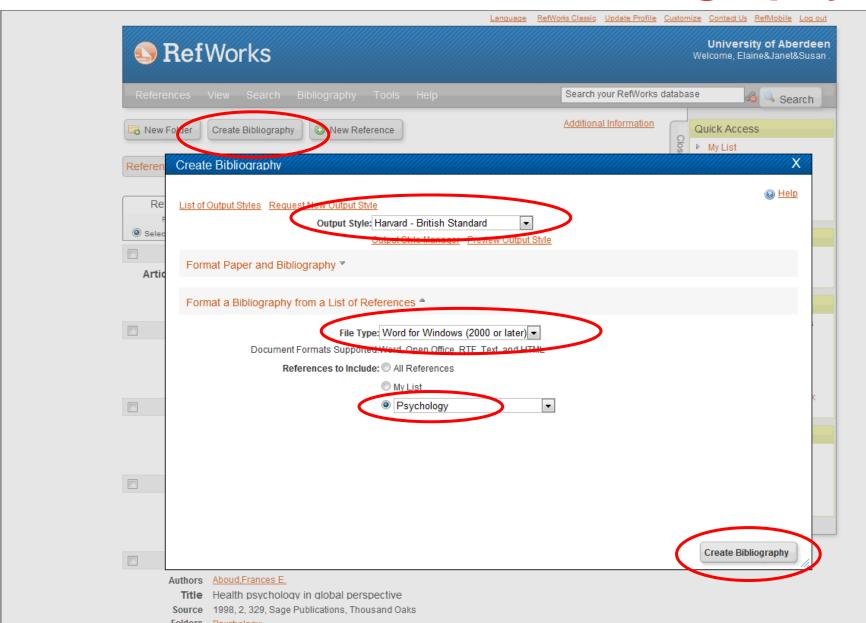
Why would I use it?

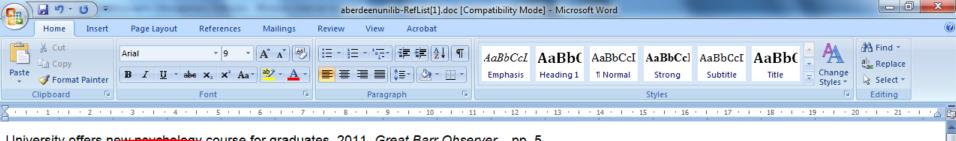


- Keeps all your references / citations safely in one place
- Saves time and effort
- Easy to create formatted bibliographies / in-text citations



RefWorks creates a bibliography





University offers new psychology course for graduates. 2011. Great Barr Observer, , pp. 5.

esrc capabilityandresilience. Available: http://www.ycl.ac.uk/capabilityandresilience/ [7/18/2011, 2011].

ABOOD, F.E., 1998. Health psychology in global perspective. Thousand Oaks: Sage Publications.

ALLSOP, T., 2011. Global response to cyber criminals long way off. http://www.iwr.co.uk/stm-and-legal/3011049/Global-response-to-cyber-criminals-longway-off edn. Twyford: Bizmedia Ltd.

BLACK, O., BOULTINGHOUSE, O., CALHOUN, J., CLOUTIER, K.B., DAVIS, M.J. and HAMMACK, G., 2011. System for delivering medical services from a remote location, USA: G06F19/00.

BLACKBURN, R., 1993. The psychology of criminal conduct: theory, research, and practice. Chichester, England; New York; J. Wiley.

BRENTON, G., 1958. Vision of William Blake. London: Morse.

BRICHACEK, V., 2009. Combination of methodical approaches in psychological research. In: M. SUCHA, M. CHARVAT and V. REHAN, eds, Qualitative Approach and Methods in Human Science. Volume VIII edn. Olomouc: Univ Palackeho v Olomouci, pp. 37.

BRINGSJORD, S., NOEL, R. and BRINGSJORD, E., 1998. In defense of logical minds, M.A. GERNSBACHER and S.J. DERRY, eds. In: Proceedings of the Twentieth Annual Conference of the Cognitive Science Society, Aug 01-04 2008 1998, Lawrence Erlbaum Associates Inc. Publishers, pp. 178.

BUNUEL, L. and DALI, S., 2003. Un chien andalou. London: British Film Institute.

BY, 2000. Changing perceptions. Aberdeen Press and Joul

Always check your bibliography errors may occur

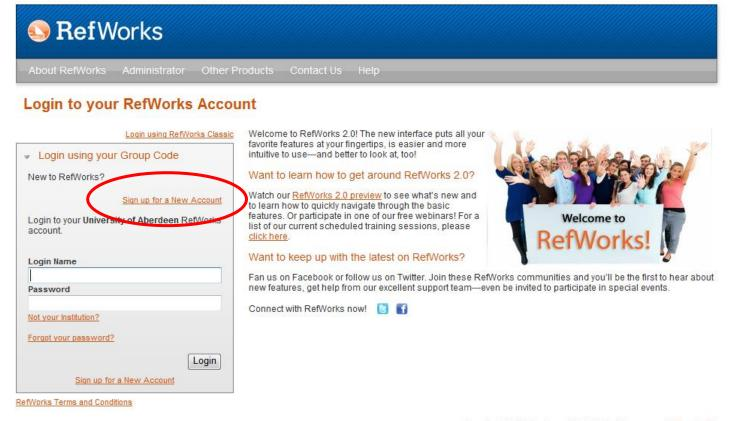
CARTER, L.F., 1960. Proceedings of the sixty-eighth Annu Secretary. American Psychologist, 15(12), pp. 750-766.

CARTER, L.F., 1960. Proceedings of the sixty-eighth Annual Business Meeting of the American Psychological Association, Inc.: Report of the Recording Secretary. American Psychologist, 15(12), pp. 750-766.

Words: 1,031 | 🐠



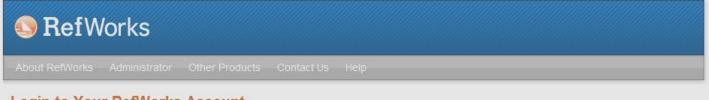
Creating a RefWorks account



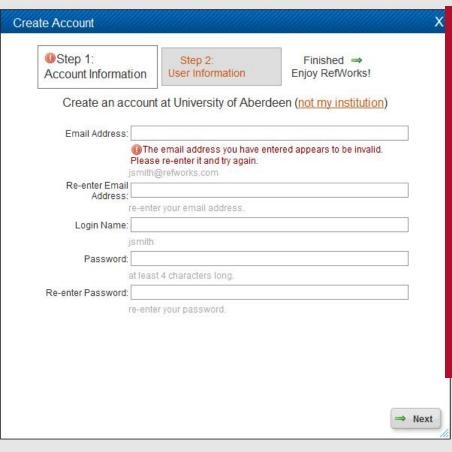
Copyright 2011, ProQuest LLC. All rights reserved. | Contact Us

- Go to www.refworks.com/refworks
- Click on Sign up for a New Account

Register your account



Login to Your RefWorks Account



- complete the form
- click on Next button
- confirmation email will be sent from Refworks – save this – contains the Group Code for off-campus access

Example Search




"Discuss the impact of rapid long distance travel on the sports performance of athletes"







"Discuss the impact of rapid long distance travel on the sports performance of athletes"





Concept/Idea 1	circadian rhythm*	or	biological clock
Concept/Idea 2	jet lag	or	jetlag
Concept/Idea 3	athlet*	or	sportsm*



Creating your own records in RefWorks



- You must import references in books, journal articles etc. into your RefWorks account for it to work
- Do that when you search databases
- Instructions on how to import records from all our databases available at: www.abdn.ac.uk/library/documents/guides/rfw/importing.pdf
- There are several ways to bring records into your RefWorks account – depends on what is allowed by the database provider



Importing records: 1-step process



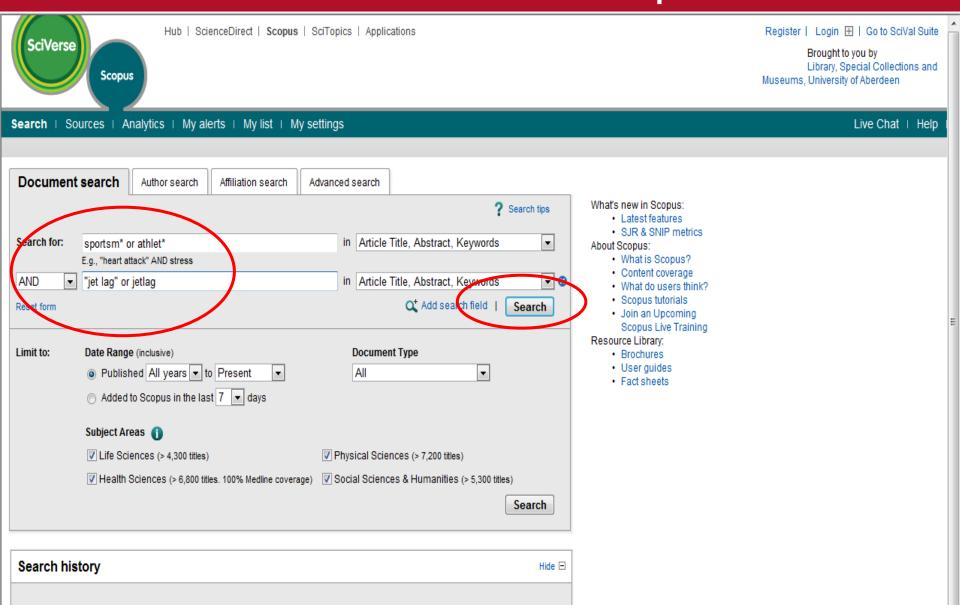
(in this workshop we're looking at the quickest way)

A button in the database saves records directly to RefWorks e.g. Scopus at http://www.scopus.com

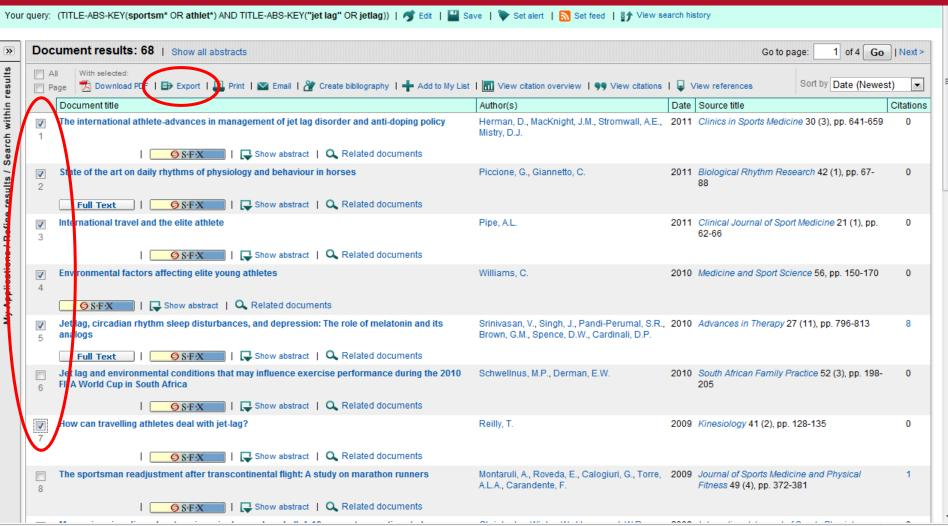
It is important that you only have one Scopus window open



For the best possible results – apply the search rules for Scopus



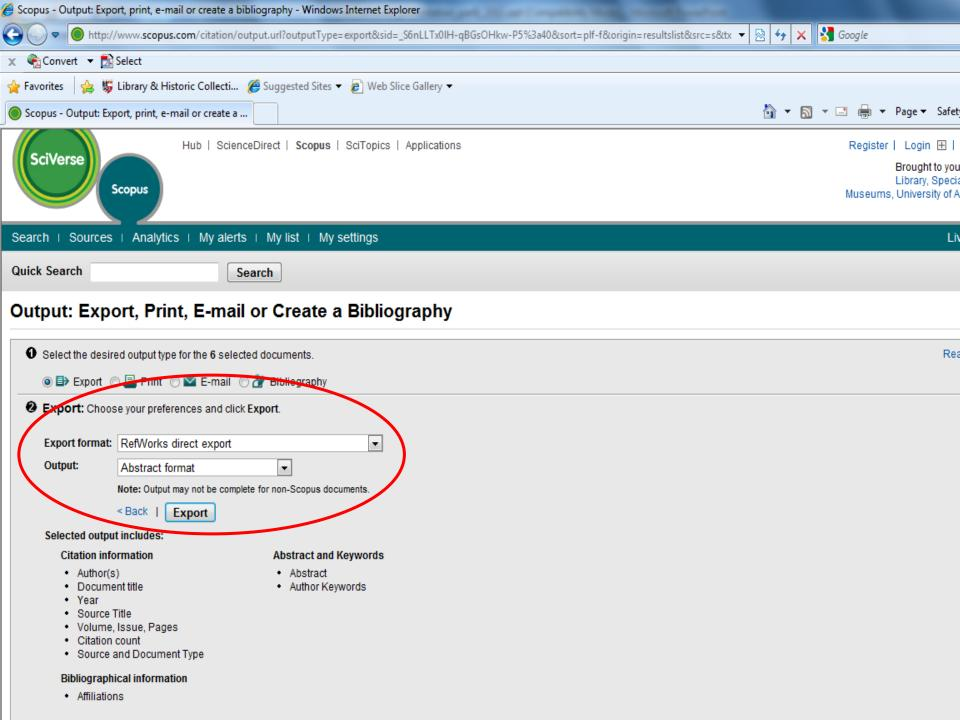
Select the records you wish to store in RefWorks by using the ☑ tick-boxes alongside each entry. Click on Export



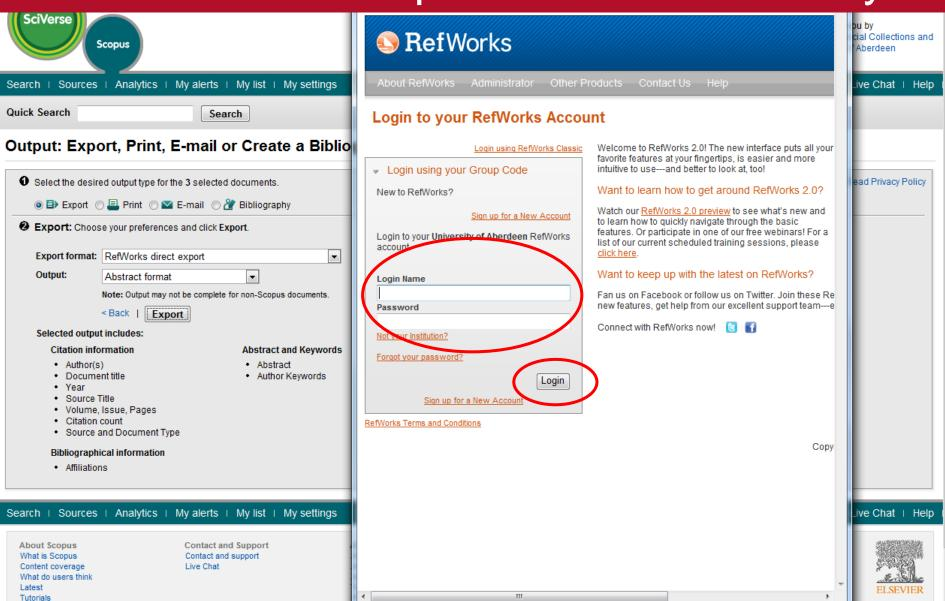
Done, but with errors on page.

♣ 100% ▼

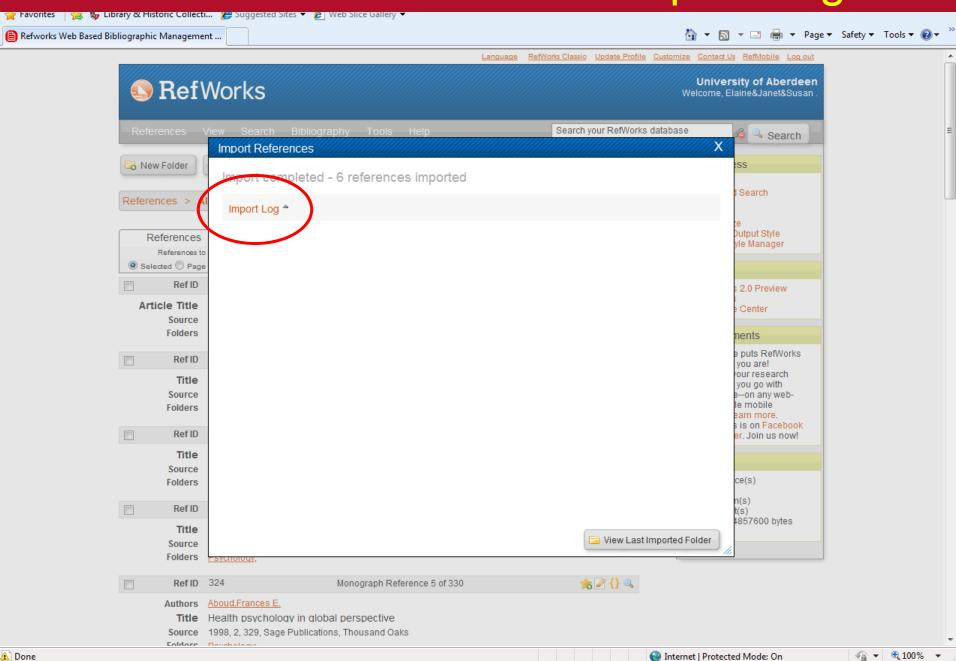
😜 Internet | Protected Mode: On



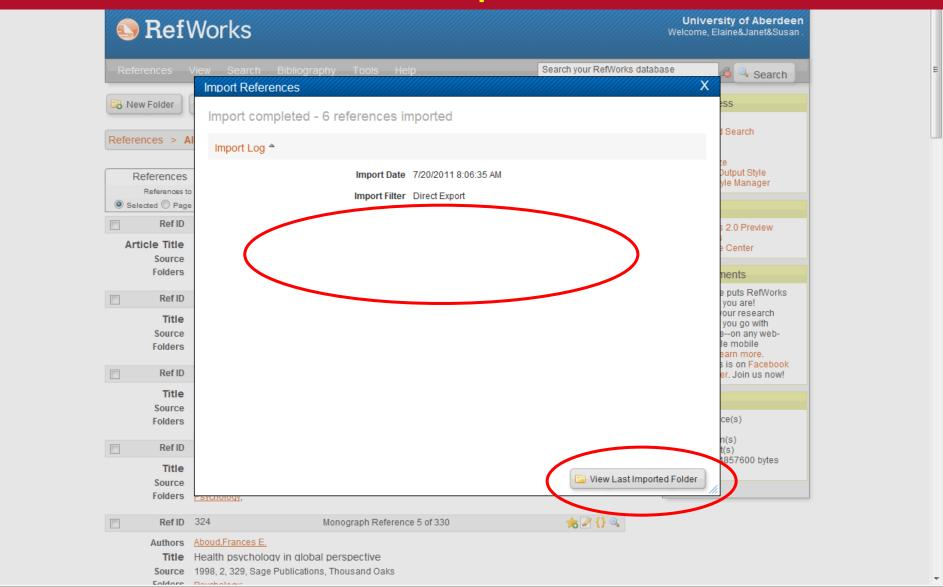
A separate RefWorks login window opens and records are pulled in automatically



Check for errors – view Import Log



Most cases – no error messages Click on View Last Imported Folder button



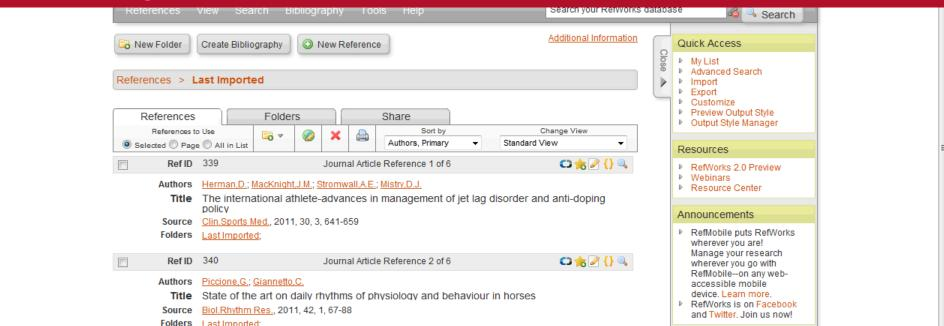
🔔 Done

▼ 100%

😜 Internet | Protected Mode: On

Last Imported Folder

is the holding folder for all new records coming in from your searches on databases



- each new set of records coming in replaces the previous set of records in this folder
- the older records stay in RefWorks either unfiled or in the folders you have created

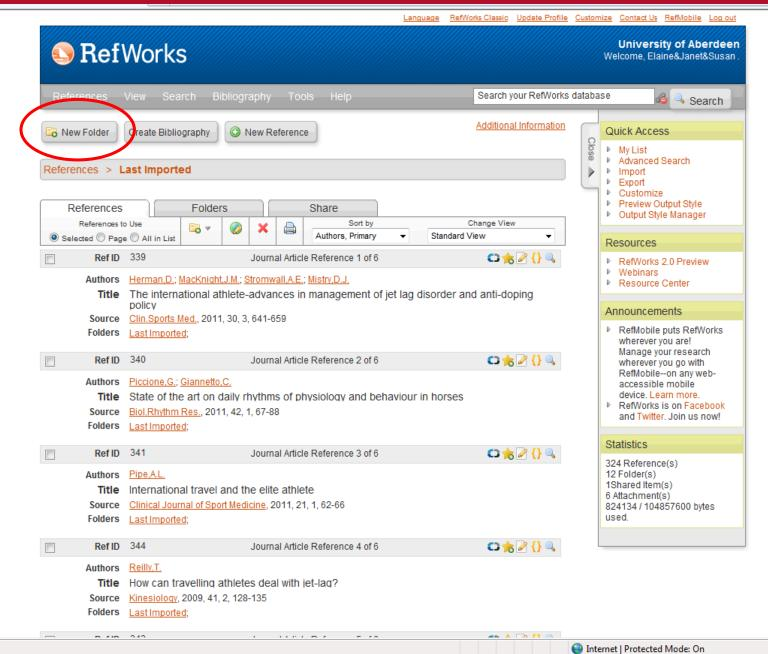
Other ways to import records



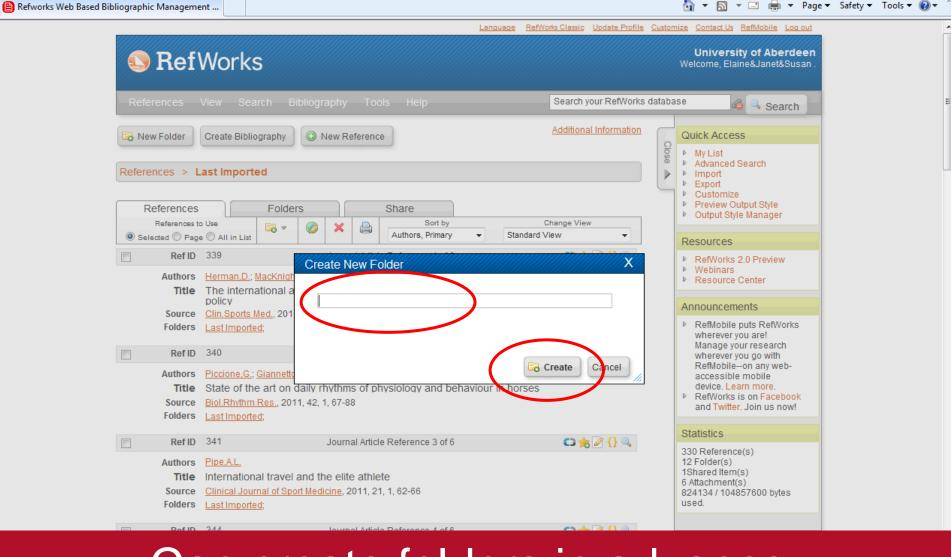
- 2-step process example: Taylor & Francis Online
- Use RefWorks to search the library catalogue
- Create records manually
- For import instructions for popular databases refer to the 'Methods for Importing Records' sheet in your pack
- For import instructions for all AU databases see www.abdn.ac.uk/library/documents/guides/rfw/importing.pdf



Record management – creating folders



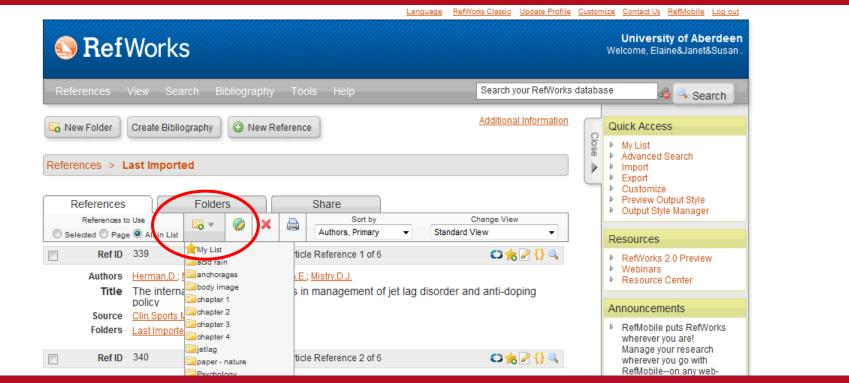
▼ 100% ▼



Can create folders in advance, or when you need them.

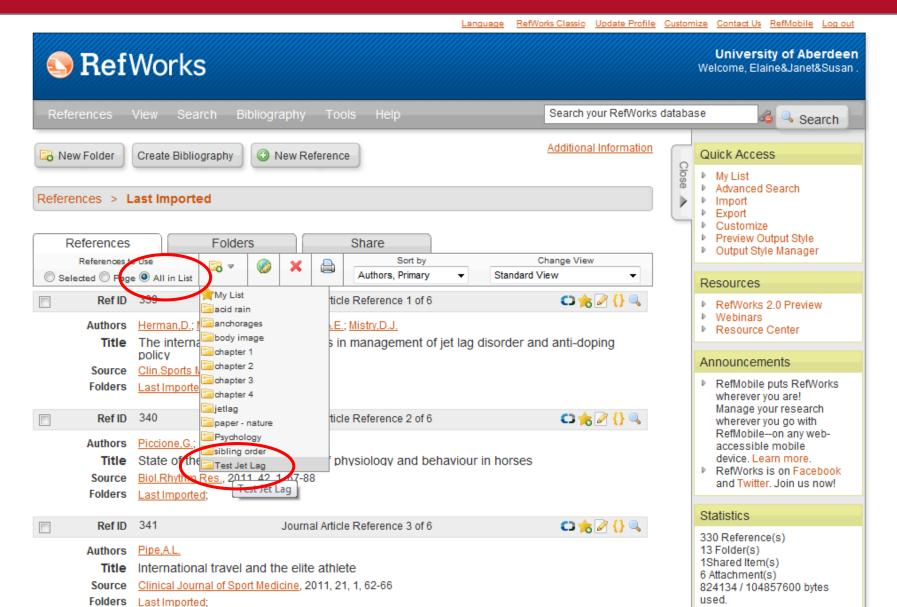
Cannot create sub-folders of folders

Record management – filing in folders



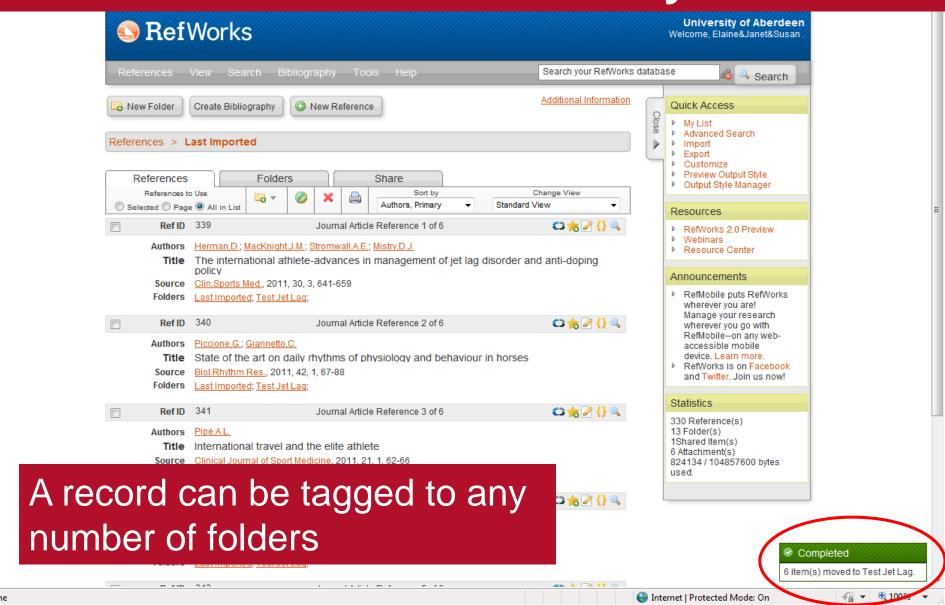
- All records go into the Last Imported Folder when they are first pulled into RefWorks
- From there you can file (tag) them into folders that you have created
- Each new batch of records coming in replaces the current ones in this Last Imported Folder

File records in a folder using radio buttons or **☑** tick boxes

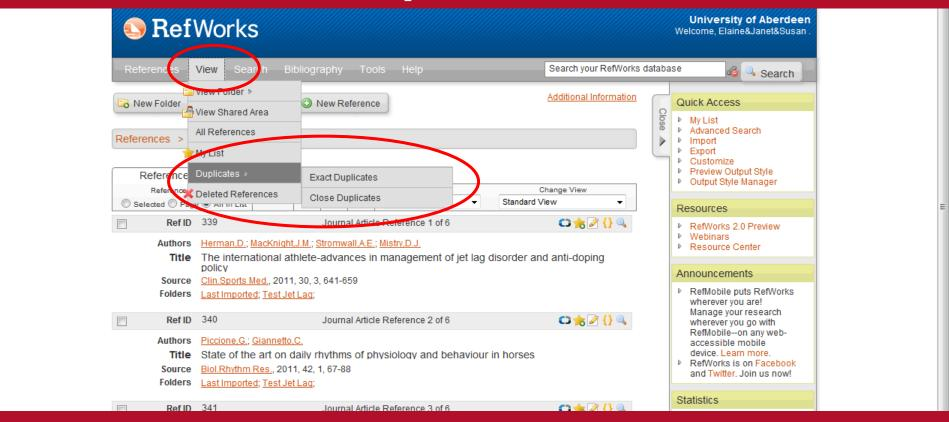


Record management

- records saved successfully to folder



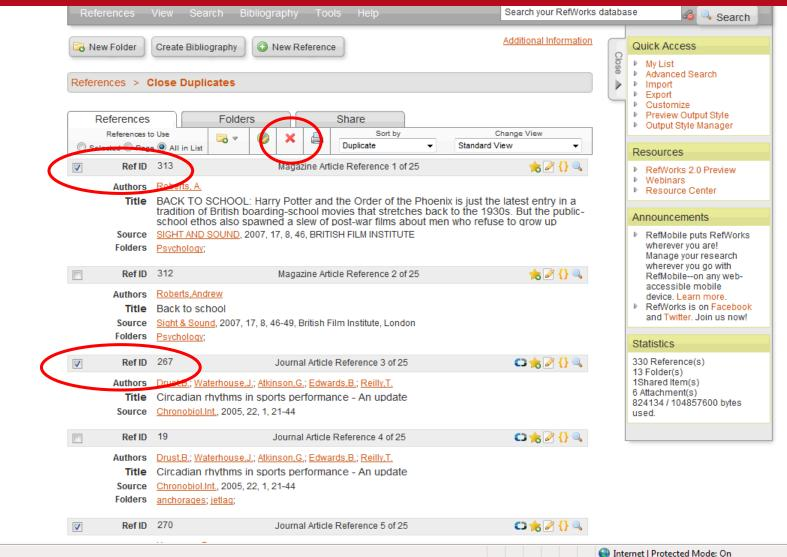
Managing your records – remove duplicate records...



Do this on a regular basis

Never delete records that you know you have already cited in your work – only the more recent duplicate (check the RefWorks ID number)

RefWorks selects the newest record to remove (higher reference ID number) because you are more likely to have used the first record



₫ 100% ▼



I already have a Word/Excel document containing a list of references that I want to use. How do I get these into RefWorks?

- There is a way of transcribing this data to get it into RefWorks but it is time-consuming, a bit complicated and rather tedious (help screens provide more info)
- Our recommendation is to find the records in databases and pull them in, or type or cut/paste information into RefWorks (manual input)



Help and advice



- Library RefWorks web page: www.abdn.ac.uk/library/learning-and-teaching/for-students/refworks
- Information Consultants
- IT Service Desk (for database access problems)
 - Tel. 01224 273636
 - e-mail servicedesk@abdn.ac.uk
- RefWorks web site
 - tutorial
 - HELP screens
- For hints on searching use database online HELP screens





What's next?



- Any questions?
- Practical session

Do a Scopus search + 1 other different method to bring records into your RefWorks account

You will need 10-12 references in your Refworks account to complete RefWorks Part 2 workshop

Presentation will be available at: http://aberdeenunilibskills.pbworks.com

